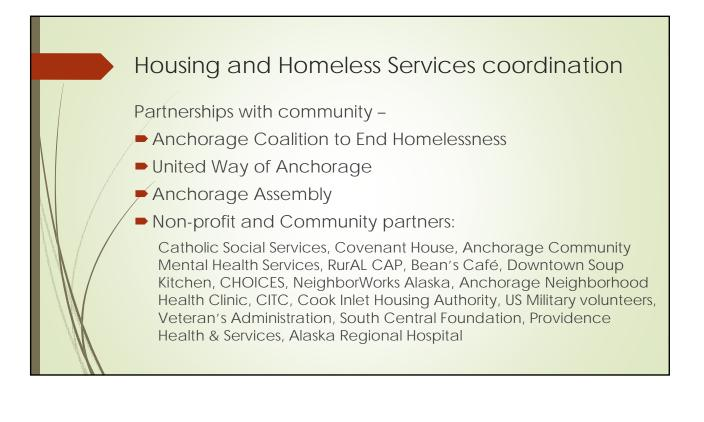
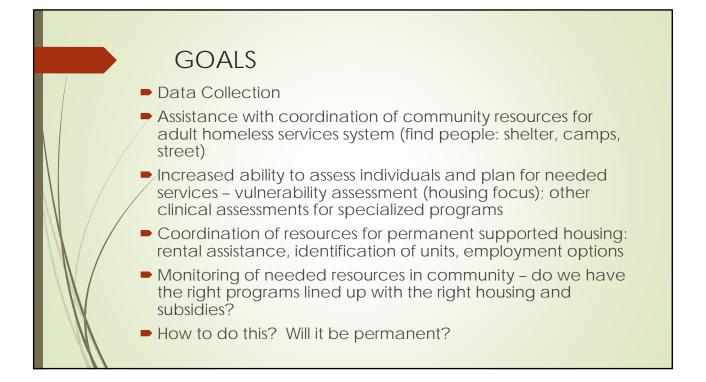
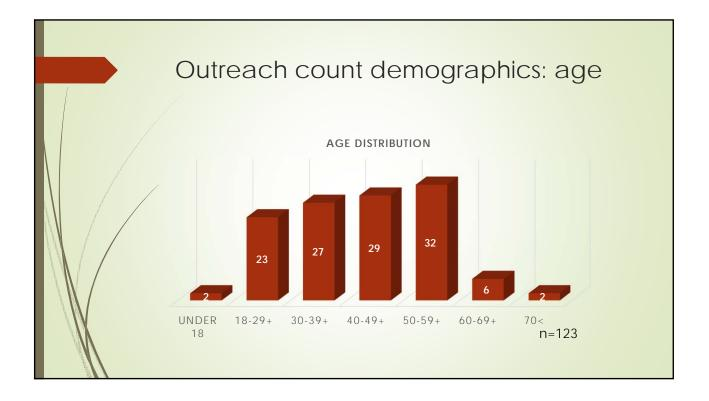
Anchorage Community Housing and Homeless services coordination

Adult Homelessness outreach update





mographic survey+ observed persons dult + youth) 15 ⁻ an's Café breakfast surveys- sheltered/interested in assistance 5-	7
5	
neitered/interested in assistance 54	4
	2
other Francis Shelter 240	C
ichorage Gospel Rescue Mission 93	2
Subtotal Total adults : 527	
Subtotal youth/young adults: 78	
Total adults + youth: 60	5
	Subtotal youth/young adults: 78



Moving to Anch	norage	– outr	each	ı survey	
	Less than 12 mo. ago			Born Anch	
When did you move to Anchorage?	10	15	40	15	
Homeless at time of move	6	9	8	N/A	
Moved from:		_			
in-state out of state	3	/ 2	6		
unknown	5	1	2		
				n= 80	

	2016 Proposed Cold Weather	Sneite	r Plan	
	Adult		Туре	
/	Shelter capacity - regular		332	
	Existing Cold Weather Shelter - Downtowr Soup Kitchen - women	1	30	
	Stolt Building - adult overflow for specialty population		20	
	Sub tota	al	382	
	Less rental vouchers open (SRA, PATH, TBRA) 60		
	Less work van program participants	20		
	Less 10 additional specialized (expanded			
	capacity for women)	10		
	Expanded capacity subtota		472	
	2016-2017 Needed extra overflow	N	55	



4

